

# **Middlesbrough Monitoring Visit**

### Director of Children's Services Sue Butcher

### Overview

The purpose of this document is to present an overview of the findings from the Ofsted Inspection Monitoring Visit 23<sup>rd</sup> and 24<sup>th</sup> September 2020.







Our mission is to show Middlesbrough children that they matter.

## Methodology



During the (virtual) monitoring visit 2 inspectors reviewed

Progress made by the MACH, the 'front door' of our service, focusing on

- the quality and screening of referrals,
- the identification of and response to risk,
- the understanding by partner agencies of threshold decisions for social work support,

The quality of initial assessment and planning.

A significant amount of evidence was provided before and during the inspection.

The inspectors had case discussions with front line staff and interviews with members and officers involved in the improvement programme.

Not an inspection??



## **Overall Findings**

Immediate feedback at the end of day two and in a letter

The local authority has made 'some' progress in improving:

- social work practice in their 'front door' service
- the immediate response to 16-17-year-old homeless young people
- performance monitoring, including a new quality assurance framework
- their strategic oversight of services for children and young people.

However, leaders know that there is significant work to do in improving the quality of practice for children and young people in other areas of the service which remains not good enough.

Not published





### Leadership

- Continuing commitment from the Chief Exec and Lead Member
- A determination and vision for improving the quality of interventions making a difference for children and families.
- Senior leaders have a **realistic understanding** of the endemic weakness in practice informing an **appropriately focused improvement plan**.

### MACH

- Substantially improved practice in the quality of referrals, screening, decision-making and management oversight.
- An **exponential increase in demand** due to a necessary change in the **application of thresholds** for service, and a lack of **throughput** of children's cases.
- Most contacts by partner agencies are converted to referrals for a social work service demonstrating an **improved understanding of thresholds by referring agencies**.



## **Assessment team**

**Assessment Service** 

- The quality of some children's assessments has improved but most are not completed within a timeframe which supports the child's identified needs.
- Risk is better understood,
- The **child's voice** is heard through direct work. However, children's voices and their lived experience is not consistently seen in all casework.
- Children's identity and diversity needs are narrowly understood
- There has been a **rigorous approach to safety planning** for children **during to the COVID-19** pandemic in particular a robust multi-agency to children living with domestic abuse in lockdown.



## Positive

This visit found substantially improved practice in the Middlesbrough MACH, especially in the quality of referrals and screening, and in decision-making and management oversight

## **Area for Improvement**

High caseloads are having a demonstrative impact on the quality of social work practice for children, the throughput of children's cases, the timescales of work completed, management oversight and the ability to embed learning from audits and training to social workers.

## **Next Steps**



- 9<sup>th</sup> 11<sup>th</sup> November: Visit from the Commissioner -Reports to the Minister at Department of Education on our progress
- 9<sup>th</sup> December: Annual Engagement Conversation Ofsted
- Now 31<sup>st</sup> March 2021: 3 day wider Focused Visit
- May 2021: Next visit and report by the Commissioner

# Placement Stability/Breakdown







Our mission is to show Middlesbrough children that they matter.


# Placement Type and Provision



#### CLA placements by type and provision

Foster placements

Own provision



Placement type (open CLA)	Own LA	Private	Other	Total
Foster placement	343	125	30	498
Placed for adoption	2	0	12	14
Placed with parents	0	0	85	85
Independent living	0	5	0	5
Residential employment	0	0	0	0
Residential accommodation	2	15	0	17
Secure Children's Homes	0	0	0	0
Children's Homes	9	44	3	56
Residential Care Home	0	2	0	2
NHS/Health Trust	0	0	2	2
Family Centre	0	2	0	2
Young Offender Institution	0	0	1	1
Residential school	0	0	1	1
Other placements	0	0	0	0
Temporary placement	0	0	0	0
Total placements	356	193	134	683

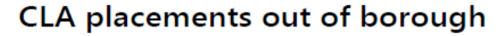
# Placements Outside of Borough

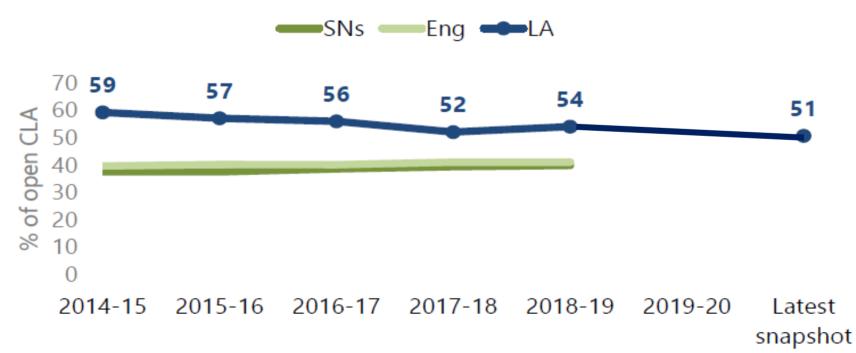
neighbours

**Placement stability is higher** than the national average and higher then our statistical

64% of children who have been looked after for 2.5 years or more have remained in the same placement for 2 or more years

Μ





# **Placement Stability**



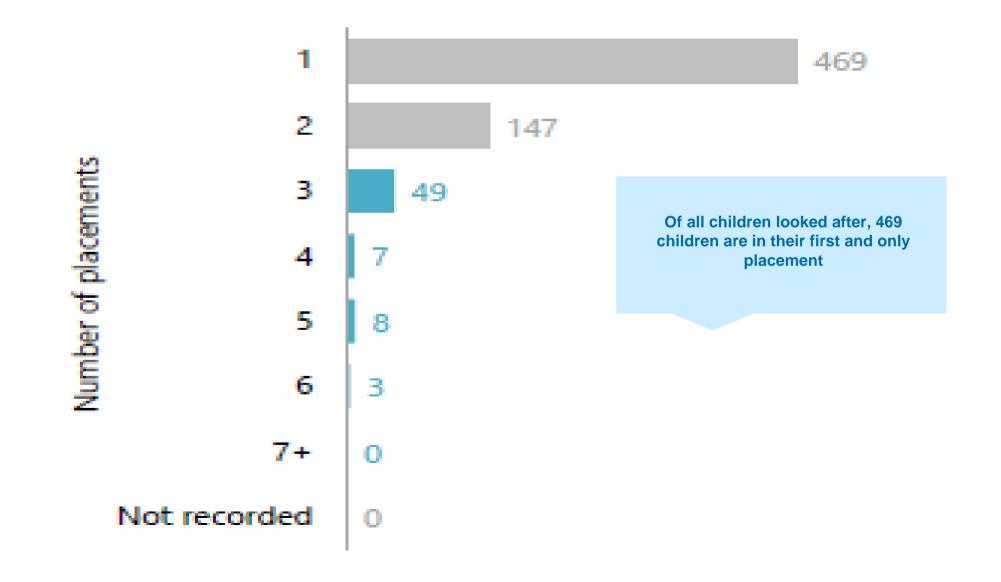
### **Duration of placements**

Duration of latest placement for each current CLA aged under 16 who have been looked after for 21/2 years or more

0 > 3 months	9	
3 > = 6  months	5	64% of children who have been looked after for 2.5 years or more have remained in the same placement for 2 or more years
6 months > 1 year	23	
1 year > 2 years	32	
2+ years		123
Date error	0	

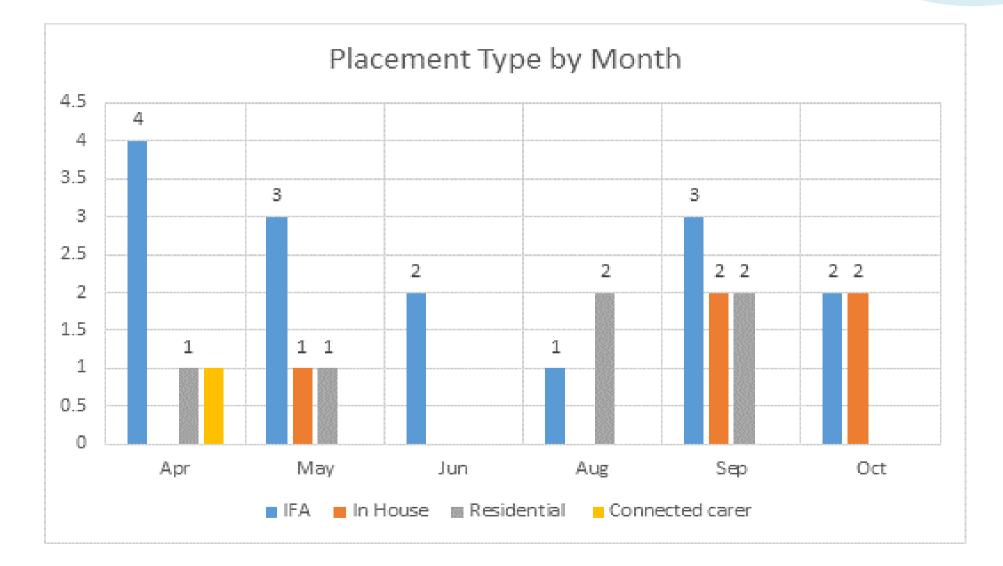


### Number of placements in the last 12 months





# Placement Breakdown



# **Preventing Placement**



# Breakdowns, Improving Stability

- Corporate Parenting Strategy
- Innovate Social Work Team
- Futures for Families
- •LCS Transformation will support improved social work practice and performance reporting
- •Returning children to placements in Middlesbrough
- Data Analysis Understanding the reasons why placements have ended
- Introduction of a placement disruption procedure
- Support offer to fragile placements